# Using FHLBs for Insurance Portfolio Management to Drive Risk-Adjusted Returns

#### Jeffrey Hobbs, CFA

Head of Insurance Portfolio Management

# Highlights

Adding durable, low-cost external leverage to lower-volatility assets via the FHLB system can be an attractive way to enhance risk-adjusted return potential versus owning higher-volatility assets with more embedded leverage directly on insurance company balance sheets.

- Voya Investment Management manages nearly \$2 billion of spread lending programs for its proprietary balance sheet and select third-party clients.
- The insurance portfolio management team at Voya Investment Management has broad experience with spread lending programs, having managed programs through 7 of the 11 Federal Home Loan Banks over time.
- We can help insurance companies evaluate options for sizing a program within a given risk management framework and existing collateral base, designing a liability profile that provides an appropriate match with the asset profile.

### Introduction

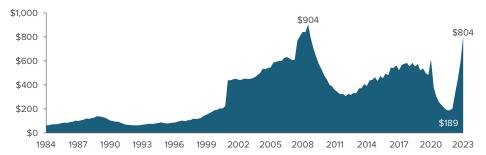
The Federal Home Loan Bank (FHLB) system, particularly its role as a provisioner of liquidity to its members in times of stress, has come into focus in recent months following the failures of Silicon Valley Bank (SVB), Signature Bank and First Republic Bank. All three banks served specific customer segments who had large proportions of uninsured deposits, making the banks particularly vulnerable to bank runs. As higher interest rates pressured the market value of the banks' loans and securities and raised questions about their balance sheet health, the banks experienced rapid deposit withdrawals.

The liquidity pressure that the banking system faced was met in part by soaring advances from the FHLB system. Just over a year ago, at the end of 2021, FHLB advances at banks were at a 20-year low. At the end of the first quarter of 2023, advances reached their highest level since the height of the global financial crisis (Exhibit 1). As strains among regional banks escalated, the FHLB served as a crucial source of liquidity outside the Federal Reserve facility, issuing more than \$300 billion in debt to other banks the week following the collapse of SVB.1

While there was no comparable uptick in liquidity demand from insurer members given their more stable liability profiles, the FHLB system once again demonstrated its utility as a provisioner of liquidity to stressed financial sector participants.

#### Exhibit 1: FHLB advances at banking institutions help meet deposit outflows

\$ billions per quarter



As of 03/31/23. Source: Bloomberg

As deposit flight pressured regional banks, the FHLB system once again provided a steady source of needed liquidity to the financial system.



For financial professional use only. Not for inspection by, distribution to or quotation to the general public.

<sup>&</sup>lt;sup>1</sup> Bloomberg: "FHLB Issues \$304 Billion in a Week as Banks Boost Liquidity" – March 20, 2023.

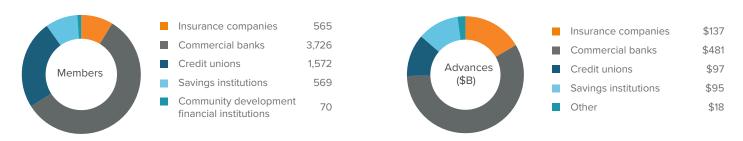
# The FHLB system continues to prove its relevance

The FHLB system has been a reliable source of low-cost leverage for nearly a century. Established with the Federal Home Loan Bank Act of 1932, FHLBs have provided liquidity to member institutions to support housing and mortgage markets and to foster community investment and development. As the regulator for the FHLB system, the Federal Housing Finance Agency has undertaken a review known as the "FHLBank System at 100: Focusing on the Future." The regional bank stress that coincided with this review only highlights the foundational purpose of the FHLB system as a reliable source of funding for its members.

At the end of 2022, more than 6,500 financial institutions were members of the system, including 565 insurance companies (Exhibit 2). Although insurance company membership remains a minority of the bank-heavy membership roll, the number of insurance company members has been steadily rising.

Exhibit 2: Insurance companies, though a minority of total members, account for a large portion of FHLB advances

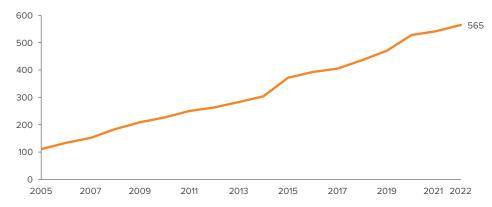
FHLB membership



As of 12/31/22. Source: Federal Home Loan Banks: Combined Financial Report.

Through multiple business cycles and economic stress events, the FHLB system has been a steadfast and reliable source of collateralized advances to its members. Unsurprisingly, the number of insurance companies that are members of the various FHLBanks has expanded notably in recent years, reflecting the FHLB's reliability in times of market stress (Exhibit 3).

Exhibit 3: Insurance membership in the FHLB system has increased significantly



As of 12/31/22. Source: Federal Home Loan Banks: Combined Financial Report.

For the proprietary Voya balance sheet and for many of our third-party insurance clients, access to the FHLB system is first and foremost a source of contingent liquidity in times of market stress. This is apparently also the case for many insurance company members: Of the 565 insurers in the FHLB system, only 233 (41%) had advances outstanding at year-end 2022. As this year's banking sector stress showed, contingent liquidity is a key component of managing enterprise-level risks. However, an appropriately constructed spread lending program can also enhance risk-adjusted returns.

Though the FHLB system is primarily a source of contingent liquidity, a welldesigned spread lending program can enhance potential risk-adjusted returns. Once enterprise risk management needs have been suitably addressed, a spread lending program can be conservatively sized to the amount of FHLB-eligible collateral available on the balance sheet. Since lendable values are a function of market value changes and the FHLB's prescribed collateral haircuts, the capacity for a spread lending program can fluctuate over time with market conditions. Sharply higher interest rates over the course of 2022 could have required members that were less conservatively positioned to source additional collateral at a moment when liquidity was most dear. Spread lending programs need to be suitably sized to account for swings in collateral value.

## Collateral

Fortunately, many of the investments that insurance companies already make in the normal course of managing their general account assets are available as potentially eligible collateral to be pledged against FHLB advances. Aligning with the FHLB system's mission to support housing markets and community development, eligible securities include U.S. government-related securities, agency residential mortgage-backed securities (agency RMBS), select AAA rated non-agency RMBS, select agency and AAA rated non-agency commercial mortgage-backed securities (CMBS), residential and commercial mortgage whole loans, and certain municipal securities (Exhibit 4).

Exhibit 4: Effective lending values for delivered collateral

	Range	Average	
Securities			
U.S. agency securities	65–98%	95%	
U.S. agency MBS and CMOs	65–98%	94%	
Cash and U.S. obligations	65–100%	94%	
Commercial mortgage-backed securities	50-97%	85%	
Private-label MBS and CMOs	50-97%	82%	
Loans			
Multi-family mortgage loans	25-88%	69%	
Single-family mortgage loans	45-88%	72%	
Commercial real estate loans	50-81%	66%	
Home equity loans and lines of credit	25–74%	53%	

As of 12/31/22. Source: Federal Home Loan Banks: Combined Financial Report.

## Investment opportunity set

Once a program is appropriately sized to on-balance-sheet collateral — leaving a cushion for contingent liquidity needs and market fluctuations in lendable value — an insurance company is ready to build a spread lending program. Voya Investment Management runs its programs floating-to-floating, taking advances that fluctuate with the short-term financing costs of the FHLB system and buying floating-rate assets. The desire to operate in a floating-rate manner leads to a tilt towards securitized assets, which are a textbook diversifier from our corporate credit-heavy fixed-rate portfolio. Furthermore, portfolios may be constructed to meet a variety of risk appetites (Exhibit 5).

Exhibit 5: Illustration of floating-rate portfolios for different risk appetites

Adding an FHLB program can capture attractive incremental spread.

Asset type	Weight	Collateral eligible <sup>1</sup>	Reference rate <sup>2</sup>	Spread (current)	Estimated tenor	Rating
AAA investment portfolio						
SASB Industrial AAA	30%	Y/N	SOFR	180	2y w/ 3-5 1y ext.	AAA
CRE CLO AAA	30%	N	SOFR	205	2y-5y	AAA
CLO AAA	30%	N	SOFR	185	2nc; 6y	AAA
Single Family Rental ABS AAA	5%	N	SOFR	165	2y w/ 5 1y ext.	AAA
FHLB Stock <sup>3</sup>	5%	N	SOFR	300	Activity-based	N/R
Total	100%			194		
NAIC 1 investment portfolio						
SASB Industrial A	15%	Y/N	SOFR	300	2y w/ 3-5 1y ext.	A-
CRE CLO A	10%	N	SOFR	450	2y-5y	Α-
CLO AA	20%	N	SOFR	255	2nc; 7y	АА
CLO A	25%	N	SOFR	315	2nc; 7y	А
Single Family Rental ABS A	10%	N	SOFR	230	2y w/ 5 1y ext.	А
Non-Agency RMBS (Legacy)	5%	Y/N	1-3m Libor / 1-3m SOFR	420	5-10yr	BIG/NAIC 1
Credit Risk Transfer M1	5%	Y/N	SOFR	203	Зу	BIG/NAIC 1
Credit Risk Transfer M2	5%	Y/N	SOFR	396	5y	BIG/NAIC 1
FHLB Stock <sup>3</sup>	5%	N	SOFR	300	Activity-based	N/R
Total	100%			309		
NAIC 1-2 investment portfolio	,					
SASB Industrial A	15%	Y/N	SOFR	300	2y w/ 3-5 1y ext.	A-
SASB Industrial BBB	10%	N	SOFR	340	2y w/ 3-5 1y ext.	BBB-
CRE CLO A	10%	N	SOFR	450	2y-5y	Α-
CRE CLO BBB	0%	N	SOFR	710	2y-5y	BBB-
CLO A	25%	N	SOFR	315	2nc; 7y	А
CLO BBB	0%	N	SOFR	525	2nc; 8y	BBB
Single Family Rental ABS BBB	10%	N	SOFR	280	2y w/ 5 1y ext.	BBB
Credit Risk Transfer M1	5%	Y/N	SOFR	203	Зу	BIG/NAIC 1
Credit Risk Transfer M2	20%	Y/N	SOFR	396	5y	BIG/NAIC 1
FHLB Stock <sup>3</sup>	5%	N	SOFR	300	Activity-based	N/R
Total	100%			335		

As of 04/30/23. Source: Bloomberg, J.P. Morgan, Wells Fargo, Voya IM.

 $<sup>^{\</sup>mbox{\scriptsize 1}}$  "Y/N" indicates that eligibility requirements differ by bank.

<sup>&</sup>lt;sup>2</sup> Reference index is SOFR on new production and Libor (with fallback language) on seasoned collateral.

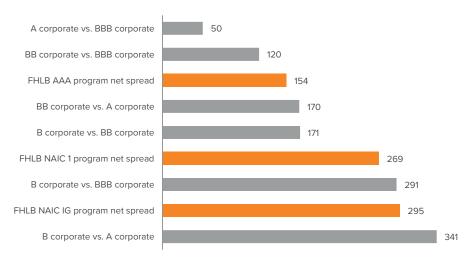
<sup>&</sup>lt;sup>3</sup> Select bank dividend spread on SOFR.

Financing rates can differ slightly between FHLBanks, across tenors, and based on the reference rate and reset dates. For purposes of this paper, we assume investors take advances for a three-year term (roughly the average life of the reinvestment portfolios). We also assume the advances are based on a spread over the SOFR index. (In the current market environment, that equates to roughly a 40 basis point (bp) spread over the reference rate.) Subtracting that spread from the total indicated above, for the AAA investment portfolio, this translates to an estimated spread pickup of roughly 154 bp over the funding cost (Exhibit 6). For the NAIC 1 investment portfolio, the spread pickup is 269 bp, while the pickup for the investment grade NAIC-rated portfolio is closer to 295 bp.

In short, insurance companies can borrow in secured form from a government-sponsored entity at attractive financing rates and purchase high-quality, capital-efficient, loss-remote securities. This arrangement compares favorably with other risks insurance companies can take to earn the same level of spread premium. For example, FHLB programs can generate sizeable spread premia compared with the incremental spreads that can be achieved by moving down in credit quality in the corporate bond market, taking on risk via inherently higher-levered companies.

Exhibit 6: FHLB programs can generate sizeable spread premia

Spread pickup (bp) by credit quality differential



As of 04/30/23. Source: Bloomberg Indexes, Voya Investment Management.

Part of the compensation in this floating-to-floating program (in addition to credit risk) comes from the fact that bondholders have sold call options to issuers. A typical collateralized loan obligation (CLO) has a two-year call option, capping some of the upside from tightening spreads. A typical floating-rate single-asset, single-borrower commercial mortgage-backed security (SASB CMBS) may have a two-year term with three to five one-year extension options. Voya Investment Management retains the option to call its FHLB advances at their monthly or quarterly reset dates with no prepayment penalties, allowing these programs to adapt their borrowing profile to changes in the average life of the asset portfolio as the moneyness of these call options changes in different market environments. While keeping a reasonable match between assets and liabilities is appropriate risk management, the FHLB system's long-tenured history of durable financing makes rolling these advances extremely likely as long as suitable collateral is available.

In this way, by selling call options to bond issuers, FHLB programs can generate additional compensation. Though this does mean absorbing some cash flow variability, the effect can be easily offset by the liability-side flexibility provided by optionality on FHLB advances.

As market conditions have changed over the past year, we have considered adaptations to our traditional floating-to-floating spread lending program. Sharply higher short-term rates and an inverted term structure have increased funding costs. While the coupons on our floating-rate assets has risen as well, we have considered using excess cash flow or bond liquidations of lower-yielding fixed-rate securities outside the program to pay down advances and thereby increase overall net investment income for the enterprise.

Given this yield curve inversion and heightened interest rate volatility, we have also considered changing our philosophy on always retaining prepay flexibility. Rising realized interest rate volatility has increased the value of interest rate options. By entering into intermediate-tenor advances that are "put-able" at the option of the FHLBank, we could greatly lower financing costs versus current spot floating rates or even similar-tenor Treasuries.

By selling that option to the Bank in exchange for lowered financing costs, the borrower would be exposed to rates moving sharply lower and the contract staying outstanding. However, for many insurance clients, lower rates may be welcomed after the sharp move higher over the past year.

## Avoiding mistakes

Not all insurance companies have been successful with their spread lending programs, underscoring the importance of carefully managing risks.

For insurance companies, the business model is predicated on using investment leverage to drive returns to the equity. The FHLB system offers an even lower-cost source of funding than the implicit or explicit crediting rate on many insurance products. Despite the funding advantage, not all insurers have been successful with their spread lending programs. Errors have been made in ascertaining the appropriate level of credit risk, managing the collateral risk, and managing the mark-to-market risk on both the reinvestment portfolio and the collateral portfolio.

Credit risk: Voya Investment Management prefers to add leverage to low-volatility assets in its spread lending programs. Some investors take on too much credit risk in their programs, leading to credit losses that overwhelm the incremental spread premia of the program. Other market participants target a certain return on capital (i.e., returns in excess of the returns on existing business units). They end up solving for the "right" level of spread, which can lead to "reaching for risk." Part of the Voya approach is adding leverage to lower-risk, loss-remote assets in lieu of owning higher-risk assets in unlevered form. A spread lending program should be thought of as a complement to an existing investment opportunity set and designed to drive risk-adjusted returns, not simply as a means of adding risk outright.

Collateral risk: Thinking of the FHLB spread lending program as a separate business line can complicate the separation of the FHLB collateral backing the advances and the FHLB reinvestment portfolio. This can lead some market participants to use advances to further add securities that can be pledged as collateral. In times of stress, credit rating downgrades can make these securities ineligible to be pledged. A program that should be used to bolster enterprise-level liquidity may then be a drag on liquidity as money needs to be redirected to purchase additional collateral or the program needs to de-lever in a period of spread widening.

Mark-to-market risk: A well-underwritten spread lending program should allow portfolio managers to withstand market volatility. However, acute market stress (Covid shock, global financial crisis) can increase portfolio unrealized losses. Participants in spread lending programs need to have the fortitude to maintain (or expand) the program during market dislocations, relying on a "through the cycle" approach to underwriting the associated fundamentals. Investors that eschew the preferred floating-to-floating program structure and buy fixed-rate assets that are swapped back to a floating rate also introduce mark-to-market volatility on the interest rate swaps. A seasoned program with laddered advances and securities of varying spread durations can limit this mark-to-market volatility.

#### Path forward

If you are looking to start an FHLB spread lending program, we welcome the opportunity to share our experience and take you through the process in a step-by-step manner. This would include:

- Working together to discuss the program with the sales team at your affiliated FHLBank, potentially leveraging existing relationships of personnel at Voya IM
- Understanding the collateral guidelines of your respective FHLBank and evaluating options for sizing a program for your existing collateral base
- Discussing the current market investment opportunity and the possible range of expected economics and returns on capital
- Designing a program given varied funding opportunities and reinvestment options
- Understanding your overall risk management framework and relevant limits to settle on a size for the program and a risk profile for the asset portfolio
- With all of the above in mind, designing a liability profile that provides an appropriate match with the asset profile

We look forward to leveraging our long history of managing FHLB reinvestment portfolios for the benefit of our insurance clients.

### About the author

Jeffrey Hobbs, CFA, is head of insurance portfolio management at Voya Investment Management, responsible for developing and implementing full-service, customized investment solutions across all asset classes for Voya's proprietary general account as well as Voya's external insurance clients. Earlier at Voya, Jeffrey served as an insurance portfolio manager focused on the management of proprietary U.S. insurance assets and multi-sector insurance accounts for third-party insurance clients. Prior to joining Voya, he was a portfolio manager at 40l86 Advisors, the investment management subsidiary of CNO Financial Group. Jeffrey earned an MBA from the University of Chicago with concentrations in analytic finance, corporate finance and economics, and a BBA in finance with honors from the University of Oklahoma. He is a CFA® charterholder.

#### Disclosures

Past performance does not guarantee future results. Voya Investment Management has prepared this commentary for informational purposes. Nothing contained herein should be construed as (i) an offer to sell or solicitation of an offer to buy any security or (ii) a recommendation as to the advisability of investing in, purchasing or selling any security. Any opinions expressed herein reflect our judgment and are subject to change. Certain of the statements contained herein are statements of future expectations and other forward-looking statements that are based on management's current views and assumptions and involve known and unknown risks and uncertainties that could cause actual results, performance or events to differ materially from those expressed or implied in such statements. Actual results, performance or events may differ materially from those in such statements due to, without limitation, (1) general economic conditions, (2) performance of financial markets, (3) interest rate levels, (4) increasing levels of loan defaults, (5) changes in laws and regulations, and (6) changes in the policies of governments and/or regulatory authorities.

©2023 Voya Investments Distributor, LLC • 230 Park Ave, New York, NY 10169 • All rights reserved. Investment professionals: (800) 334-3444.

IM2934729 • CMMC-FHLBINSURERS2023 • 221302 • 060723

For financial professional or qualified institutional investor use only. Not for inspection by, distribution to or quotation to the general public.

